

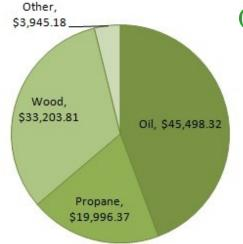
2014 Utility Assistance Report



COMMUNITY FUND

Oil—Wood—Propane—Other

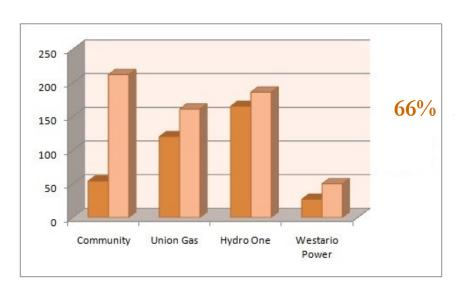
(2013 numbers)



Total dollars spent: \$123 637 (\$24 866)

215 client files (54) Adults: (62) Children: (36)

Average grant: \$477.41 11 clients with bills > than \$1000 Average bill: \$534.39 Smallest bill: \$63.79



increase in the number of grants issued 2013—366 2014—609

HYDRO ONE FUND (2013 numbers)

Average grant: \$480.96 Average bill: \$799.64

49 clients with bills > than \$1000

Smallest bill: \$93.91

Total dollars spent: \$89 458 (\$83 298)

Client files: 186 (165) Adults: 249 (235) Children: 145 (163)

Average client income; \$14 896

UNION GAS FUND (2013 numbers)

Average grant: \$334.77 Average bill: \$428.30

11 clients with bills > than \$1000

Smallest bill: \$100

Total dollars spent: \$66 098 (\$48 190)

Client files: 161 (120 Adults: 239 (178) Children: 168 (134)

Average client income: \$20 380

2014 Program:

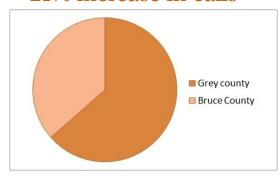
\$303,053.00

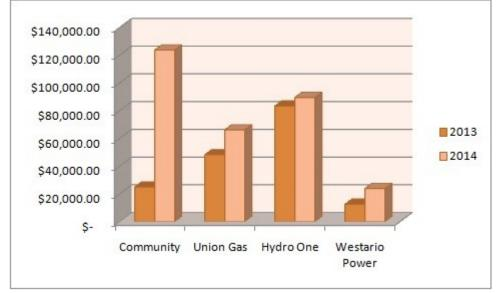
Average income of clients: \$16 849 yr

LICO for family of 3: \$28 688 Average Ontario income: \$48 250

211 answered 3001 inquires related to utility assistance (2474 in 2013)

21% increase in calls





WESTARIO POWER FUND (2013 numbers)

Average grant: \$383.42 Average bill: \$524.24 5 clients with bills > than \$1000

Smallest bill: \$100

Total dollars spent: \$23 860 (\$12 500)

Westario Power: \$14 096 Fundraised: \$9 763

Client files: 50 (27)
Adults: 76 (32)
Children: 48 (22)

Average client income; \$15 272

\$1.1 million in grants issued in 9 years of the program

More than 2200 grants issued

2006	\$ 6,250.00
2007	\$ 6,247.50
2008	\$ 8,145.28
2009	\$ 32,092.30
2010	\$ 128,272.78
2011	\$ 243,267.85
2012	\$ 270,000.00
2013	\$ 168,854.09
2014	\$ 303,053.00





Change starts here. unitedwayofbrucegrey.com

380 9th Street East Owen Sound ON N4K 1P1 519 376 1560 | 800 794 1728 manager@unitedwaybg.com

www.unitedwayofbrucegrey.com

Reg. Charity Number: 89876 8267 RR0001